

Trading Floor Research

Welcome to the ——Trading Floor—



This Trading Floor Research report contains research on new buy candidates in the Special Purpose Acquisition Companies (SPAC) industry group that are giving signs that a merger could happen soon:

- Tuscan Holdings Corp II (THCA) in the Blank Check (SPAC)industry group
- Citic Capital Acq CL A (CCAC) in the Blank Check (SPAC) industry group.
- This report contains an update on the market

Trading Floor Research

Welcome to the
—Trading Floor—



The S&P 500 has 4 distribution days

The Put-Call ratio continues to show excessive bullishness in the markets. This has been the case for the last three weeks. This is a contrary indicator and a clear sell signal in this market sentiment indicator. It should be noted that the market can be in this excessive state for a long period before the indexes come down.

A greater concern to me is the amount of distribution days mounting up in the S&P 500. William O'Neil defines a distribution day as a down day with greater volume than the previous day. The S&P 500 has 4 distribution days in the last 10 trading sessions. 5 distribution days in 20 trading days combined with leading industry groups giving sell signals is a danger sign that the market is heading into a correction. This is a great way to monitor what institutional money is doing and has helped me get out of major market declines before they happen.

The combination of excessive bullishness and mounting distribution days has caused me to move to an 80% cash position in my personal accounts, and the accounts I manage as a Portfolio Manager.

I will continue to monitor these conditions for you. Until I see these conditions change, I will recommend any new positions as 1-star. If you decide to put on new positions, keep new position sizes small and continue to monitor existing positions for sell signals.

Trading Floor Research

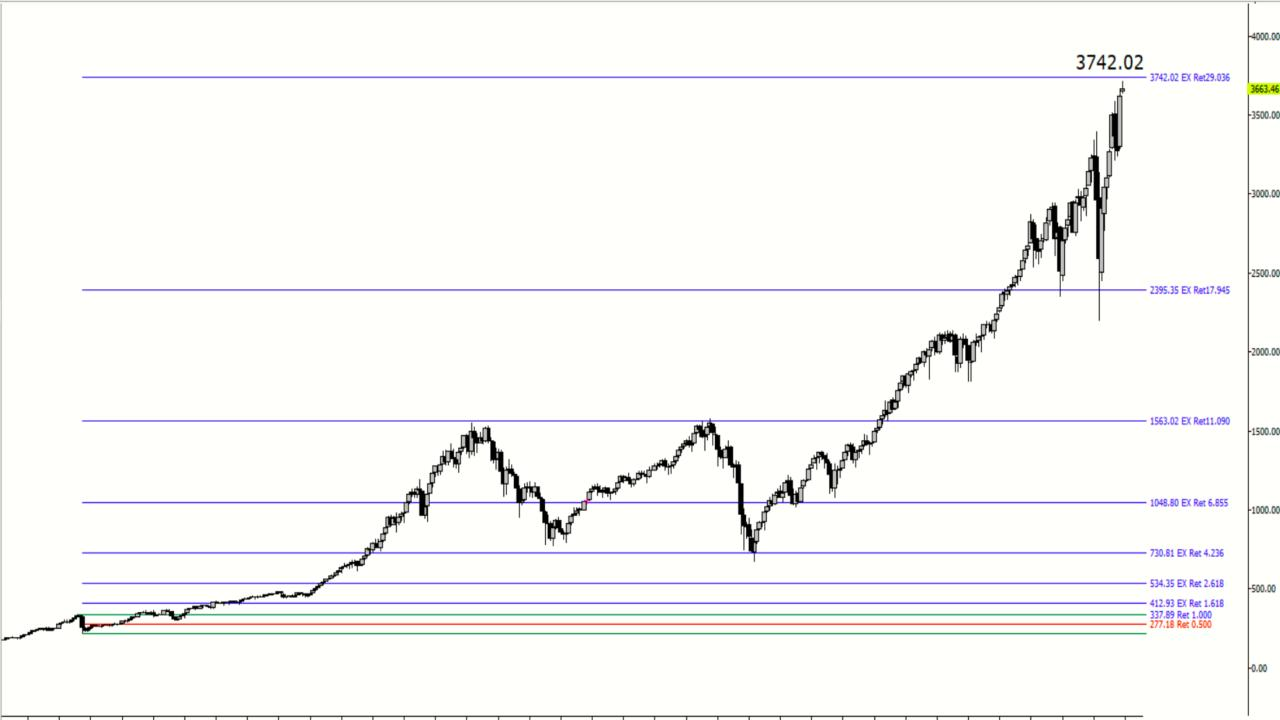
Welcome to the
—Trading Floor –



The S&P 500 Major target number is 3742

Years ago, I applied my Fibonacci target numbers to the S&P 500. My starting point was the 1987 crash. The one and two-day percentage declines of that crash are still significant today. It justified the starting point that has given me major market turns for the last 33 years. I've included this longterm chart in my report.

The highs we hit on the S&P 500 last week were 30 points away from the major target number of 3742 on this chart. For all practical purposes, we have achieved this target number. This is one more reason for caution.

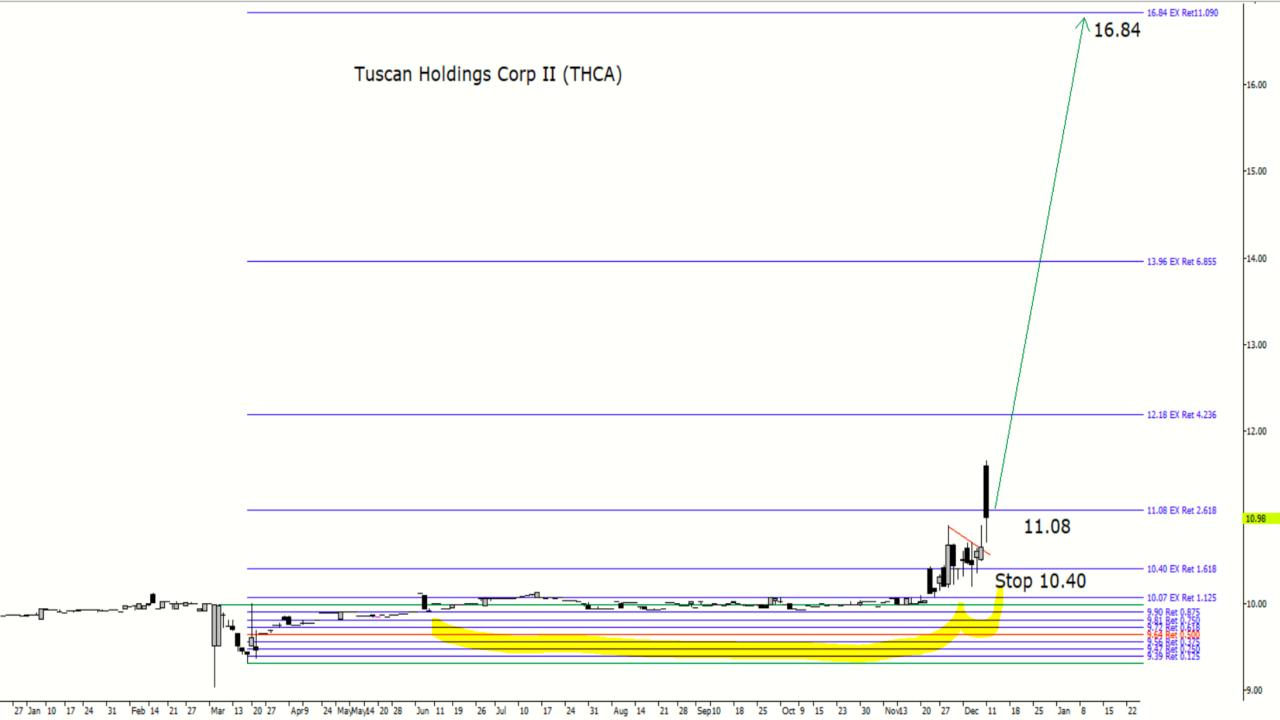


Trading Floor Research

Welcome to the
—Trading Floor—



- Buy Candidate: Tuscan Holdings Corp (THCA)
- THCA is a SPAC formed for the purpose of merging with a cannabis company. The cannabis area of the market has been red hot lately. THCA could go up sharply when it announces a merger with a cannabis company.
- Industry Group: Blank Check/Special Purpose Acquisition Company (SPAC).
- Start position as 1-star (*) (Current market conditions)
- THCA closed at 10.98 on Friday.
- Price and volume of THCA is acting as though a merger is imminent.
- Under massive stock accumulation with an Up/Down volume ratio of 4.8.
- THCA is breaking out on possible merger announcement.
- Buy trading above 11.08.
 - Target sell price: 16.84.
 - Stop out price: Daily Close below 10.40.



Trading Floor Research

Welcome to the
Trading Floor—



- Buy Candidate: Citic Capital Acq CL A (CCAC)
- CCAC is a Chinese SPAC formed for the purpose of merging with a company in energy efficiency, clean technology and sustainability sectors, with a focus on companies that CCAC believes can be positioned for success in China. Chinese green energy stocks are acting very well lately. CCAC could go up sharply when it announces a merger with a green energy company.
- Industry Group: Blank Check/Special Purpose Acquisition Company (SPAC).
- Start position as 1-star (*) (Current market conditions)
- CCAC closed at 10.74 on Friday.
- Price and volume of CCAC is acting as though a merger is imminent.
- Under massive stock accumulation with an Up/Down volume ratio of 3.2.
- CCAC is breaking out on possible merger announcement.
- Buy trading above 10.86.
 - Target sell price: **14.92 and 18.21**.
 - Stop out price: Daily Close below 10.38.







Results of TFR closed positions as of 12/11/2020:

XPEV Sold position +41.83%

DADA Stopped out -12.6%

GPRO Stopped out -2.31%

FUV Sold position +67.34%

BLNK Sold position +76.25%

OPTT Sold ½ position +128%

OPTT Stopped out 1/2 position +49.13%

BBIO Sold Position +21.81%

CVAC Sold Position +66.81%

NGMS Stopped out -11.22%

EH Sold Position +61.78%






TFR open positions as of 12/04/2020:

TGC	11/23/20	(4-star)	+12.50%
SNMP	11/22/20	(2-star)	-3.23%
LUNG	11/23/20	(3-star)	+3.76%
UFAB	11/26/20	(2-star)	+27.64%
BTBT	11/29/20	(3-star)	-14.61%
GP	12/08/20	(3-star)	-4.46%
NBAC	12/08/20	(3-star)	-2.70%
OTIC	12/10/20	(3-star)	+13.47%






¹The results are not (or may not be) representative of the performance of all selections made by Trading Floor Research (TFR) newsletter.


We look for investment resources and inform you of these resources, which you may choose to use in making your own investment decisions. TFR is providing information on this resource to you subject to the TFR "Terms and Conditions of Service" disclaimer.

Past performance is no guarantee of future results. Inherent in any investment is the potential for loss. This material is being provided for informational purposes only and nothing herein constitutes investment, legal, accounting or tax advice, or a recommendation to buy, sell or hold a security. No recommendation or advice is being given as to whether any investment is suitable for a particular investor. It should not be assumed that any investments in securities, companies, sectors or markets identified and described were or will be profitable. All information is current as of the date of herein and is subject to change without notice.





Disclaimer: The information, opinions and ideas expressed herein are for informational and educational purposes only and are based on research conducted and presented solely by the author. The information presented does not represent the views of the author only and does not constitute a complete description of any investment service. In addition, nothing presented herein should be construed as investment advice, as an advertisement or offering of investment advisory services, or as an offer to sell or a solicitation to buy any security. The data presented herein were obtained from various third-party sources. While the data is believed to be reliable, no representation is made as to, and no responsibility, warranty or liability is accepted for the accuracy or completeness of such information. International investments are subject to additional risks such as currency fluctuations, political instability and the potential for illiquid markets. Past performance is no guarantee of future results. There is risk of loss in all trading. Back tested performance does not represent actual performance and should not be interpreted as an indication of such performance. Also, back tested performance results have certain inherent limitations and differs from actual performance because it is achieved with the benefit of hindsight.





Disclaimer

Before using this site, please make sure that you note the following important information:

Do your Own Research

Our content is intended to be used and must be used for informational purposes only. It is very important to do your own analysis before making any investment based on your own personal circumstances. You should take independent financial advice from a professional in connection with, or independently research and verify, any information that you find on our Website and wish to rely upon, whether for the purpose of making an investment decision or otherwise.

The content of this email is confidential and intended for the recipient specified in message only. It is strictly forbidden to share any part of this message with any third party, without a written consent of the sender. If you received this message by mistake, please reply to this message and follow with its deletion, so that we can ensure such a mistake does not occur in the future.