



## This Trading Floor Research special report contains:

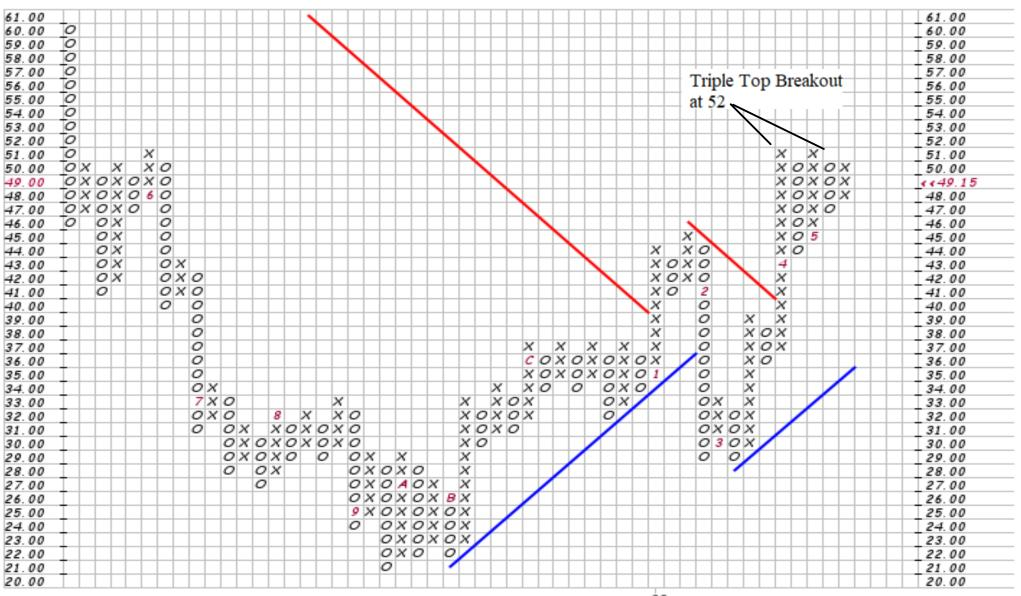
Direxion Daily Gold Mines Bull 2X Shares (NUGT)

#### Buy candidate: Direxion Daily Gold Mines Bull 2X Shares (NUGT)


- Portfolio: NYSE ARCA Gold Miners Index. This trade is designed to move 2x the inverse daily performance of the NYSE ARCA Gold Miners Index.
- •The **Direxion Daily Gold Mines Bull 2X Shares (NUGT)** trade is designed to take advantage of the next potential move in the gold stocks industry group.
- The **Direxion Daily Gold Mines Bull 2X Shares (NUGT)** will Confirm a Buy with a pullback to 18.57 and a 30-minute buy signal. After Gold stock's most recent buy signal on April 13, the group started pulling back from an over-bought position. Gold stocks are ready to break out and move higher again.
- Direxion Daily Gold Mines Bull 2X Shares (NUGT) shares are in a high handle of a cup-with-handle base. The low of the cup formed at the weak 7/8 number of the base. Holding at a weak 7/8 number indicates the next move higher could be explosive.
- Direxion Daily Gold Mines Bull 2X Shares (NUGT) will confirm breaking the trendline from the May 4 high.
- Wait for text confirmation!
- Start position at 3-star(\*\*\*).
- Direxion Daily Gold Mines Bull 2X Shares (NUGT) closed at 49.15.
- Under institutional accumulation with an Up/Down volume ratio of 1.87, making 100-day highs.
- Direxion Daily Gold Mines Bull 2X Shares (NUGT) VWAP is at 79.39.
- Sell target price: Resistance at 51.58; 1<sup>st</sup> target is 54.90; 2<sup>nd</sup> target is 67.22; 3<sup>rd</sup> target is 75.36.
- Stop sell price: Close below 46.04.




### NUGT Direxion Daily Gold Miners Index Bull 2x Shares










**Disclaimer:** The information, opinions and ideas expressed herein are for informational and educational purposes only and are based on research conducted and presented solely by the author. The information does not constitute a complete description of any investment. In addition, nothing presented herein should be construed as investment advice. The data presented herein were obtained from various third-party sources. While the data is believed to be reliable, no representation is made as to, and no responsibility, warranty or liability is accepted for the accuracy or completeness of such information. International investments are subject to additional risks such as currency fluctuations, political instability and the potential for illiquid markets. Past performance is no guarantee of future results. There is risk of loss in all trading. Back tested performance does not represent actual performance and should not be interpreted as an indication of such performance. Also, back tested performance results have certain inherent limitations and differs from actual performance because it is achieved with the benefit of hindsight.





# Disclaimer

Before using this site, please make sure that you note the following important information:

## Do your Own Research

Our content is intended to be used and must be used for informational purposes only. It is very important to do your own analysis before making any investment based on your own personal circumstances. You should take independent financial advice from a professional in connection with, or independently research and verify, any information that you find on our Website and wish to rely upon, whether for the purpose of making an investment decision or otherwise.

The content of this email is confidential and intended for the recipient specified in message only. It is strictly forbidden to share any part of this message with any third party, without a written consent of the sender. If you received this message by mistake, please reply to this message and follow with its deletion, so that we can ensure such a mistake does not occur in the future