

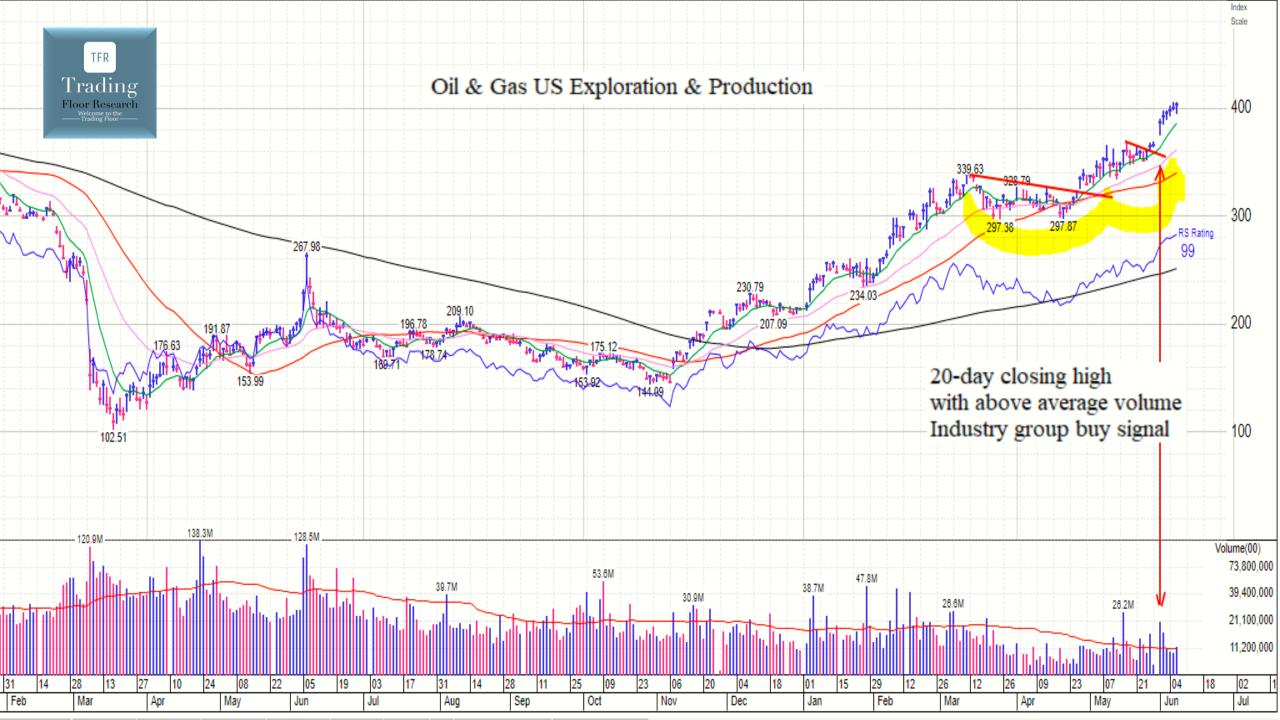
06/08/21

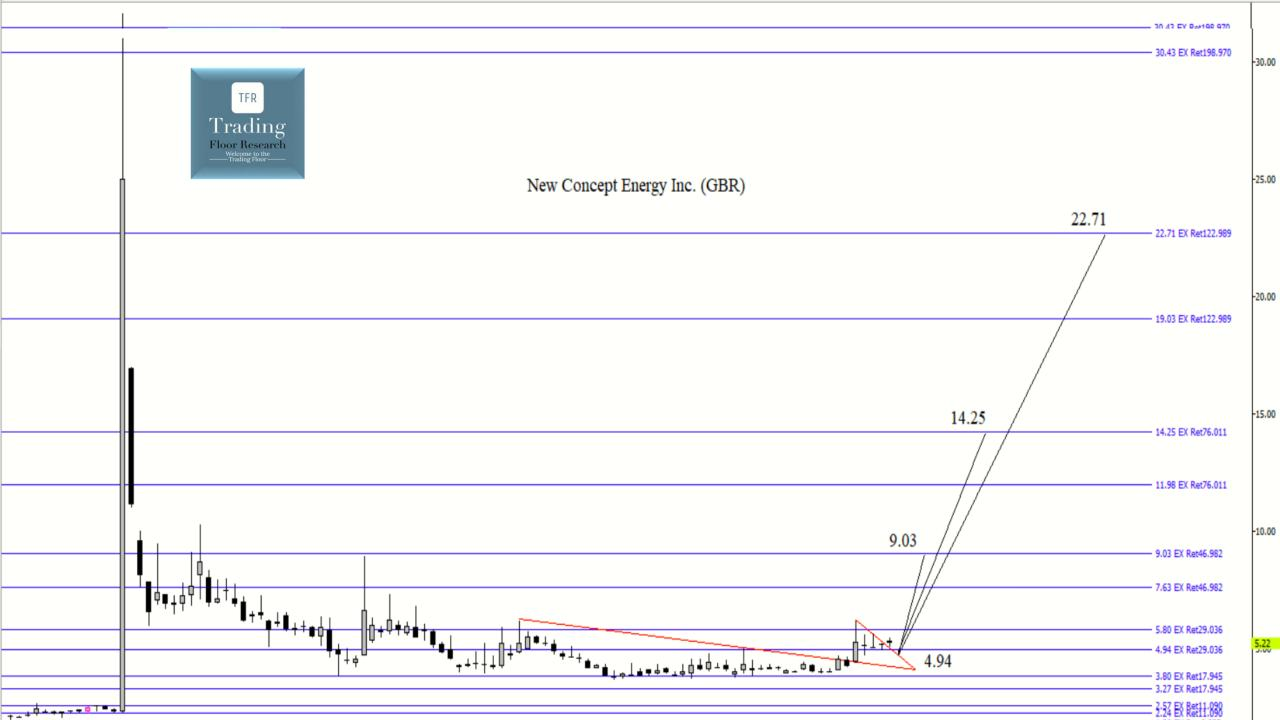
#### This Trading Floor Research report contains:

New Concept Energy Inc. (GBR). Todays confirmed buy in the Oil & Gas US Exploration industry group.

- Todays confirmed buy: New Concept Energy Inc. (GBR)
- Industry Group: Oil & Gas US Exploration. The group currently ranks as the 2<sup>nd</sup> strongest industry group in the market out of 197 and is up 88.97% YTD. The industry group is very strong! Since the group gave a fresh buy signal and broke out last week, it has not retraced to the 10-day moving average. This is very rare and demonstrates the kind of strength oil stocks have in this market.
- Some of you that took my class in January might remember GBR. I bought this stock in January and told the people who attended my class. A couple of days after I recommended GBR to the class, it moved higher by 1300% in one day. This stock can move quickly. That is why I gave this to you today before I wrote the report. This also is a good reason you should try to make it to my next class in August. I will give exclusive golden nuggets like this to people who attend my class.
- GBR closed at a 20-day high on massive volume last Monday June 1,2021. This is the first 20-day closing high since GBR made its big move in January.
- GBR broke the 30-minute trendline and gave a 30-minute buy signal this morning. GBR is back on the launch pad. That is why I told you about it today. It could move at any time.
- Initiated position today at 1-star(\*) due to whippy action in this stock.
- If you are a little more aggressive and you can handle volatility, you can increase position to 3stars(\*\*\*) tomorrow.
- Under institutional accumulation with an Up/Down Volume ratio of 1.9.
- GBR closed at 5.22.
- GBR VWAP is at 4.96.
- Sell target prices: 1st target is 9.03; 2nd target is 14.25; 3rd target is 22.71
- Stop sell price: Close below 4.94.









### Results of TFR closed positions

XPEV	Sold position -	+41.83%
DADA	Stopped out	-12.6%
GPRO	Stopped out	-2.31%
FUV	Sold position	+67.34%
BLNK	Sold position	+76.25%
OPTT	Sold ½ positio	n +128%
OPTT +49.13%	Stopped out 1	./2 positior
BBIO	Sold Position	+21.81%
CVAC	Sold Position	+66.81%
NGMS	Stopped out	-11.22%
EH	Sold Position	+61.78%
UFAB	Sold Position	+43.60%

Sold position 12/22/20	+41.80%	
Sold position 12/30/20	+101.15%	
Sold position 12/31/20	+41.88%	
Sold position 01/05/21	+95.29%	
Sold ½ position 01/05/21	+28.57%	
Sold position 01/28/21	+309.82%	
Sold position 01/28/21	+122.58%	
GP Sold position 01/25/21 +41.29%		
Sold position 01/26/21	-6.87%	
Sold position 01/27/21	+1.77%	
Sold position 01/27/21	+16.17%	
	Sold position 12/30/20 Sold position 12/31/20 Sold position 01/05/21 Sold ½ position 01/05/21 Sold position 01/28/21 Sold position 01/28/21 I position 01/25/21 Sold position 01/26/21 Sold position 01/27/21	

#### Results of TFR closed positions



CLIR	Sold position 01/28/21	+17.44%
VVPR	Sold position 01/27/21	+34.13%
CHNR	Sold position 01/27/21	-18.01%
ARYA	Sold position 02/08/21	+95.26%
USWS	Sold position 02/18/21	+217.90%
ARYA	Sold position 02/27/21	0.00%
NBAC	Sold position 02/26/21	-6.87%
SDPI	Sold position 02/26/21	+8.42%
BRN	Sold position 02/26/21	-14.15%
FURY	Sold position 02/26/21	-22.52%
GHSI	Sold position 02/25/21	-30.33%

#### Results of TFR closed positions



OGEN	Sold position 02/26/21	0.00%
TTOO	Sold position 02/25/21	+33.85%
THCA	Sold position 02/26/21	-6.14%
XELA	Sold position 02/26/21	-10.29%
AMST	Sold position 02/26/21	+6.45%
TUSK	Sold position 03/19/21	-23.69%
MBII	Sold position 03/24/21	+23.91%
PANL	Sold position 03/24/21	-1.85%






The results are not (or may not be) representative of the performance of all selections made by Trading Floor Research (TFR) newsletter.

We look for investment resources and inform you of these resources, which you may choose to use in making your own investment decisions. TFR is providing information on this resource to you subject to the TFR "Terms and Conditions of Service" disclaimer.


Past performance is no guarantee of future results. Inherent in any investment is the potential for loss. This material is being provided for informational purposes only and nothing herein constitutes investment, legal, accounting or tax advice, or a recommendation to buy, sell or hold a security. No recommendation or advice is being given as to whether any investment is suitable for a particular investor. It should not be assumed that any investments in securities, companies, sectors or markets identified and described were or will be profitable. All information is current as of the date of herein and is subject to change without notice.





**Disclaimer:** The information, opinions and ideas expressed herein are for informational and educational purposes only and are based on research conducted and presented solely by the author. The information presented does not represent the views of the author only and does not constitute a complete description of any investment service. In addition, nothing presented herein should be construed as investment advice, as an advertisement or offering of investment advisory services, or as an offer to sell or a solicitation to buy any security. The data presented herein were obtained from various third-party sources. While the data is believed to be reliable, no representation is made as to, and no responsibility, warranty or liability is accepted for the accuracy or completeness of such information. International investments are subject to additional risks such as currency fluctuations, political instability and the potential for illiquid markets. Past performance is no guarantee of future results. There is risk of loss in all trading. Back tested performance does not represent actual performance and should not be interpreted as an indication of such performance. Also, back tested performance results have certain inherent limitations and differs from actual performance because it is achieved with the benefit of hindsight.





# Disclaimer

Before using this site, please make sure that you note the following important information:

## Do your Own Research

Our content is intended to be used and must be used for informational purposes only. It is very important to do your own analysis before making any investment based on your own personal circumstances. You should take independent financial advice from a professional in connection with, or independently research and verify, any information that you find on our Website and wish to rely upon, whether for the purpose of making an investment decision or otherwise.

The content of this email is confidential and intended for the recipient specified in message only. It is strictly forbidden to share any part of this message with any third party, without a written consent of the sender. If you received this message by mistake, please reply to this message and follow with its deletion, so that we can ensure such a mistake does not occur in the future