

TFR

Trading Floor Research

Welcome to the
——Trading Floor—



02/04/21

- This Trading Floor Research report contains:
- US Well Services Inc. CL A (USWS). A buy candidate in the Oil & Gas Field Services industry group. Oil& Gas sector is setting up to be a big winner in 2021.

TFR

Trading Floor Research

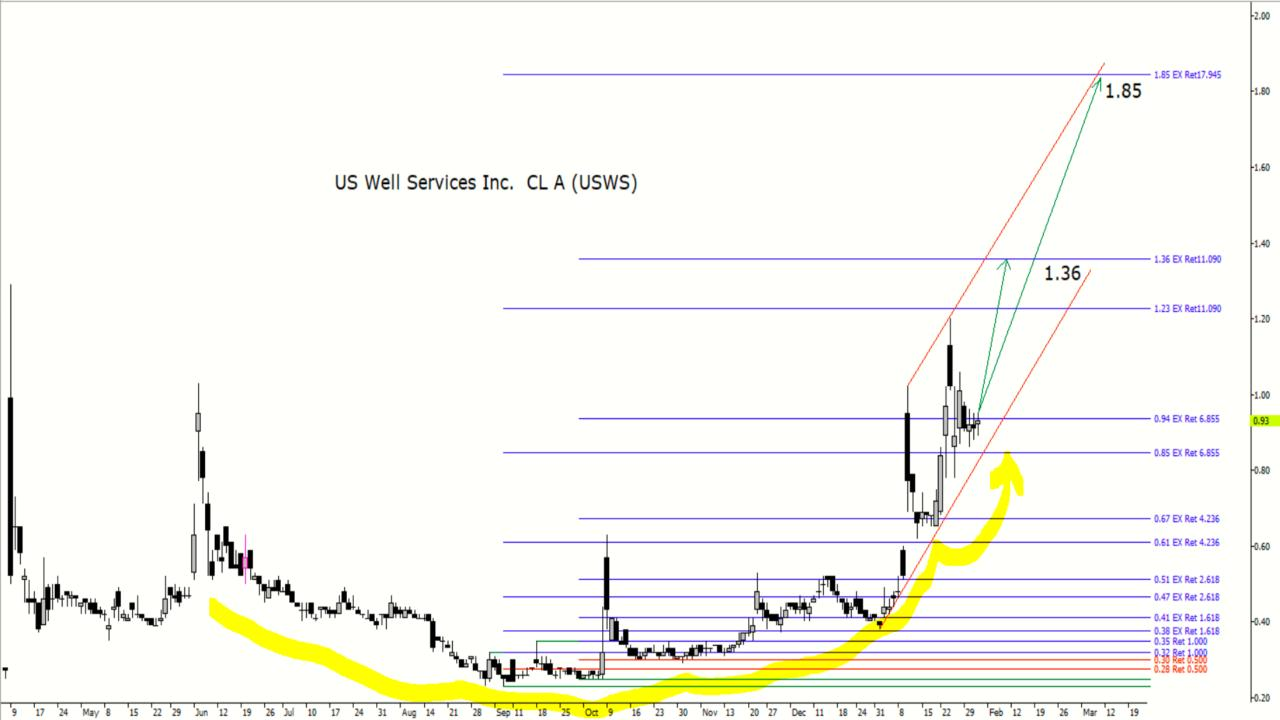
Welcome to the
——Trading Floor –

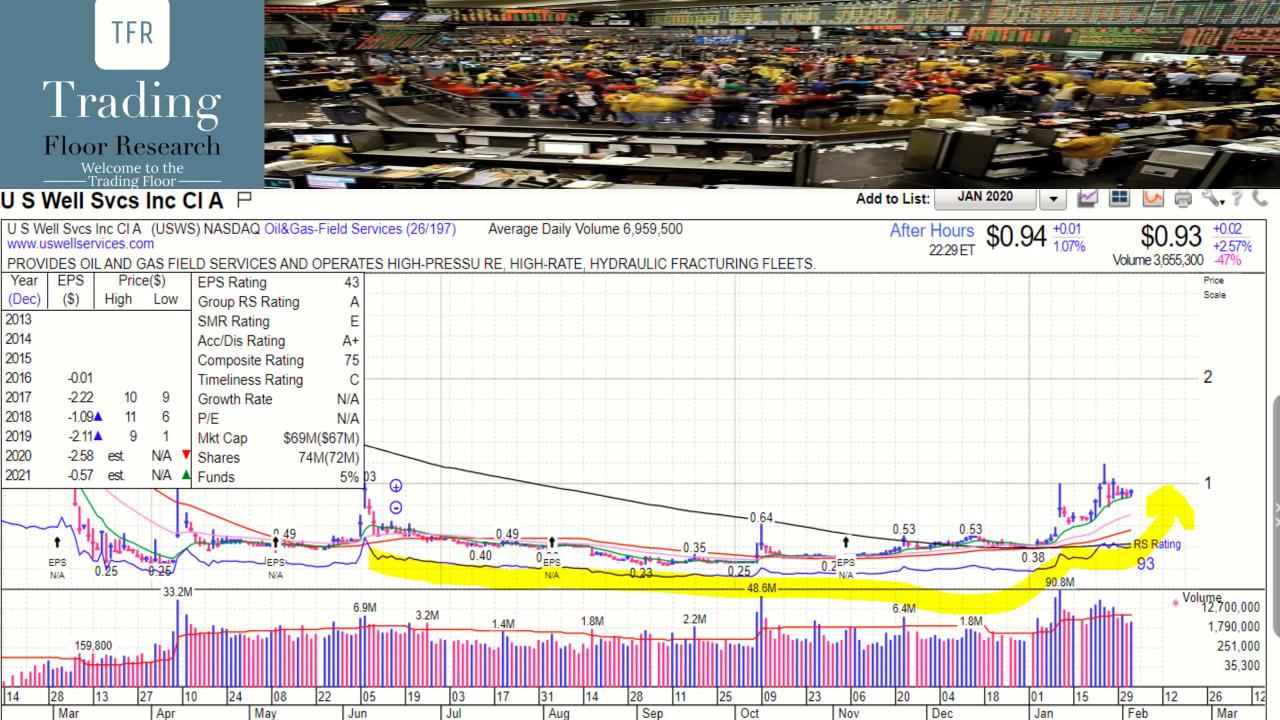


Buy candidate: US Well Services Inc. CLA (USWS)

- Industry Group: Oil & Gas Field Services
- Oil & Gas sector is setting up as the most powerful sector of stocks in the market for 2021. This sector momentum will give USWS the fuel to push higher.
- Even though I am very skeptical of this market, I am very bullish on oil & gas stocks like USWS. Oil & Gas stocks will move like the internet stocks did in 2003.
- USWS is breaking out of the handle of a Cup-with-Handle base that started in June of 2020. The handle is a coiled spring. This is a very powerful pattern. The coil will spring breaking .94.
- Start position at 3-star(***).
- Low star rating for market concerns.
- Buy as stock breaks trendline of handle at .95 with volume.
- Under massive institutional accumulation with an Up/Down Volume ratio of 4.3.
- USWS closed at .93 yesterday.
- Buy when the stock gives a 30-minute buy signal at .95 with volume.
- Buy range between .95-.97.
 - Target price: 1.36 and 1.85.
 - IPO VWAP at **1.34**.

Stop sell price: Close below .85.









Results of TFR closed positions as of 01/31/2021:

XPEV Sold position +41.83%

DADA Stopped out -12.6%

GPRO Stopped out -2.31%

FUV Sold position +67.34%

BLNK Sold position +76.25%

OPTT Sold ½ position +128%

OPTT Stopped out 1/2 position +49.13%

BBIO Sold Position +21.81%

CVAC Sold Position +66.81%

NGMS Stopped out -11.22%

EH Sold Position +61.78%

UFAB Sold Position +43.60%





Results of TFR closed positions as of 02/02/2021:

OTIC	Sold position 12/22/20	+41.80%
BTBT	Sold position 12/30/20	+101.15%
LUNG	Sold position 12/31/20	+41.88%
GBTC	Sold position 01/05/21	+95.29%
ZKIN	Sold ½ position 01/05/21	+28.57%
TGC	Sold position 01/28/21	+309.82%
SNMP	Sold position 01/28/21	+122.58%
GP	Sold position 01/25/21	+41.29%
GMDA	Sold position 01/26/21	-6.87%
TUSK	Sold position 01/27/21	+1.77%
ZKIN	Sold position 01/27/21	+16.17%




Results of TFR closed positions as of 02/02/2021:

CLIR	Sold position 01/28/21	+17.44%
VVPR	Sold position 01/27/21	+34.13%
CHNR	Sold position 01/27/21	-18.01%








¹The results are not (or may not be) representative of the performance of all selections made by Trading Floor Research (TFR) newsletter.

We look for investment resources and inform you of these resources, which you may choose to use in making your own investment decisions. TFR is providing information on this resource to you subject to the TFR "Terms and Conditions of Service" disclaimer.


Past performance is no guarantee of future results. Inherent in any investment is the potential for loss. This material is being provided for informational purposes only and nothing herein constitutes investment, legal, accounting or tax advice, or a recommendation to buy, sell or hold a security. No recommendation or advice is being given as to whether any investment is suitable for a particular investor. It should not be assumed that any investments in securities, companies, sectors or markets identified and described were or will be profitable. All information is current as of the date of herein and is subject to change without notice.





Disclaimer: The information, opinions and ideas expressed herein are for informational and educational purposes only and are based on research conducted and presented solely by the author. The information presented does not represent the views of the author only and does not constitute a complete description of any investment service. In addition, nothing presented herein should be construed as investment advice, as an advertisement or offering of investment advisory services, or as an offer to sell or a solicitation to buy any security. The data presented herein were obtained from various third-party sources. While the data is believed to be reliable, no representation is made as to, and no responsibility, warranty or liability is accepted for the accuracy or completeness of such information. International investments are subject to additional risks such as currency fluctuations, political instability and the potential for illiquid markets. Past performance is no guarantee of future results. There is risk of loss in all trading. Back tested performance does not represent actual performance and should not be interpreted as an indication of such performance. Also, back tested performance results have certain inherent limitations and differs from actual performance because it is achieved with the benefit of hindsight.





Disclaimer

Before using this site, please make sure that you note the following important information:

Do your Own Research

Our content is intended to be used and must be used for informational purposes only. It is very important to do your own analysis before making any investment based on your own personal circumstances. You should take independent financial advice from a professional in connection with, or independently research and verify, any information that you find on our Website and wish to rely upon, whether for the purpose of making an investment decision or otherwise.

The content of this email is confidential and intended for the recipient specified in message only. It is strictly forbidden to share any part of this message with any third party, without a written consent of the sender. If you received this message by mistake, please reply to this message and follow with its deletion, so that we can ensure such a mistake does not occur in the future.