



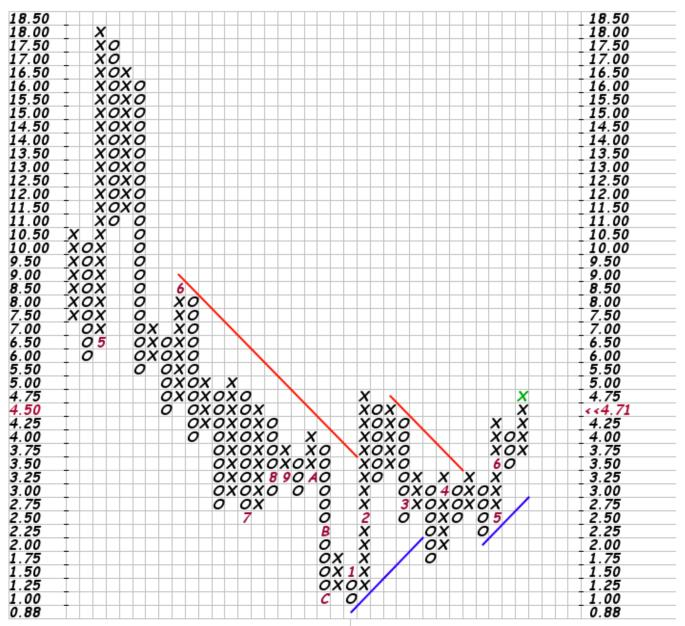
## This Trading Floor Research Weekly Follow-up report contains:

SoundHound Al Inc. (SOUN)


## Confirmed BUY: SoundHound Al Inc. (SOUN)

- Industry Group: Computer Tech Services/ Artificial Intelligence subgroup. The Computer Tech Services industry group ranks as the 89<sup>th</sup> strongest industry group out of 197 and is +14.99% YTD and gave its most recent buy signal on June 12.
- SoundHound Al Inc. (SOUN) provides Al voice solutions for restaurants, automotive, smart devices, Hospitality, and contact centers.
- Today, **SoundHound Al Inc. (SOUN)** broke out of a cup-with-handle base and confirmed a new buy. After purchasing shares at 4.47 earlier today, the stock finished 6.6% higher from our purchase price and 12.14% higher on the day.
- SoundHound Al Inc. (SOUN) completed a catapult Point & Figure formation above the bearish resistance line. Very Bullish!
- SoundHound AI Inc. (SOUN) confirmed at 4.42.
- Started Position at 1-star(\*)
- •Under accumulation with an Up/Down Volume ratio of 1.40.
- SoundHound AI Inc. (SOUN) closed at 4.71.
- SoundHound AI Inc. (SOUN) VWAP is at 3.47.
- •Sell target prices: 1st target is 5.03; 2nd target is 7.04; 3<sup>rd</sup> target is 7.54.
- •Stop sell price: Close below 3.47.










**Disclaimer:** The information, opinions and ideas expressed herein are for informational and educational purposes only and are based on research conducted and presented solely by the author. The information does not constitute a complete description of any investment. In addition, nothing presented herein should be construed as investment advice. The data presented herein were obtained from various third-party sources. While the data is believed to be reliable, no representation is made as to, and no responsibility, warranty or liability is accepted for the accuracy or completeness of such information. International investments are subject to additional risks such as currency fluctuations, political instability and the potential for illiquid markets. Past performance is no guarantee of future results. There is risk of loss in all trading. Back tested performance does not represent actual performance and should not be interpreted as an indication of such performance. Also, back tested performance results have certain inherent limitations and differs from actual performance because it is achieved with the benefit of hindsight.





## Disclaimer

Before using this site, please make sure that you note the following important information:

## Do your Own Research

Our content is intended to be used and must be used for informational purposes only. It is very important to do your own analysis before making any investment based on your own personal circumstances. You should take independent financial advice from a professional in connection with, or independently research and verify, any information that you find on our Website and wish to rely upon, whether for the purpose of making an investment decision or otherwise.

The content of this email is confidential and intended for the recipient specified in message only. It is strictly forbidden to share any part of this message with any third party, without a written consent of the sender. If you received this message by mistake, please reply to this message and follow with its deletion, so that we can ensure such a mistake does not occur in the future